


# Turbomachinery Blade Health Monitoring

Capacitive sensors for low & high temperature applications





HIGH TEMPERATURE

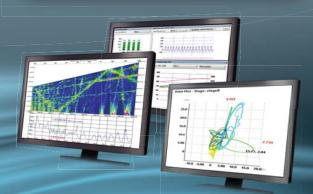


RADIAL & AXIAL DISPLACEMENT

System for testing & monitoring







Solutions for Blade Tip Clearance and Blade Vibrations Issues

# Extending your Gas Turbine Operability with CAPABLADE Solutions

# Gas Turbine Blade Health Monitoring

Blade Health Monitoring is a growing activity of the Condition Based Monitoring business focusing on key components of turbomachinery: The Blades! BHM brings major advantages profiting to plant operational assets.

### **Prevention of blade failures either by clearance issues** or vibration issues

- Turbine blade tip rubbing prevention (in running condition or prior warm restart in turning gear condition)
- Blade vibrations monitoring
- Cracks and High Cycle Fatigue (HCF) assessment
- FODs and DODs detection
- LP Compressor fouling evolution monitoring
- LP Compressor stall detection

### **Extended benefits of BHM**

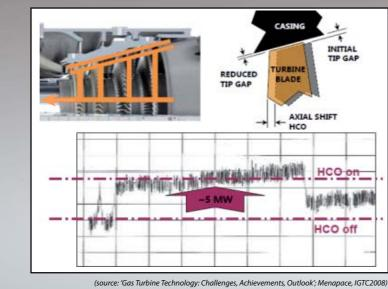
- Early warnings of potential blading issues
- Prevention of costly breakdowns
- Downtime reduction
- Predictive maintenance/Outage optimization
- Components Lifetime Extension assessment
- Reduction of Life Cycle Costs (LCC)
- Improved utilization/operability



Reduction of consumption

Reduction of CO2 emissions

- Increased efficiency
- Increased power output



Blade Health Monitoring (BHM) is performed by mean of Real-time Blade Tip Clearance (BTC) and Blade Tip Timing (BTT) instrumentation based on non-invasive Capacitive technology.

HP turbine blade

after rubbind

Possible applications are Aero-engine ground testing, Gas turbine validation test rigs, Turbochargers static and dynamic test stands, Operational industrial gas turbines (trouble shooting and condition based monitoring), and even Aero-engines flying test beds.

# FOGALE Sensors proposes complete measurement solutions as well as components such as capacitive sensors, capacitive conditioning electronics, systems and software to perform effective BHM. The proposed solutions are developed and adapted to meet customer's requirements.

# System

FOGALE Sensors markets turnkey systems enabling BTC+BTT measurements for turbomachinery testing and monitoring. Systems are composed of conditioning electronics, acquisition system with real-time processing and analysis software.

#### MC925 module

The MC925 capacitive conditioner is a high performance plug'n'play AC signal conditioner (bandwidth from <5Hz to 230kHz) for capacitive sensors used for BTC+BTT measurements performed even at very high temperature. Based

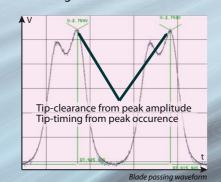


on 30 years of expertise in the field of capacitance high accuracy metrology, the MC925 uses a unique digital compensation of the effects and variations of the line (up to 30m long) and sensor (up to 1400°C) electrical parameters (also monitored for sensor predictive maintenance) to measure the very effective capacitance between the

sensor and the blade tip surface and characterize the blade passing waveform relative to Blade Tip Clearance and Blade Time-of-Arrival, with a very low noise level.

#### **CAPABLADE** Fusion rack

CAPABLADE Fusion rack is a turnkey system for combined BTC and BTT measurements. The rack embeds up to 12 signal conditioning modules MC925 and/or MC935 for capacitive sensors, data acquisition, processing of the BTC+BTT measurements and local storage of the measurement. Distant client station can remotely access the Fusion server by an Ethernet connection to configure and monitor the measurements.






### **Combined BTC and BTT identification**

Blade passing signal is sampled at high frequency and waveform is resolved by a least-square minimization to extract for each blade, at each rotation, on each sensors, the peak amplitude characteristic of the blade-to-sensor distance, and the blade tip timing extrapolated into blade vibrations.

# Sensors

FOGALE Sensors proposes capacitive sensors with standard and customized designs for both static (distance) and dynamic (BTC+BTT) measurements, applicable from low temperature ( $<0^{\circ}$ C) to gas turbine harsh environment (up to 1300°C without cooling). Sensors, especially for harsh environment applications, are intensively tested and validated for long lasting operation.

Low Temperature BTC + BTT measurement sensors	High Temperature BTC+BTT measurement sensors
Up to 200°C	Up to 1400°C without cooling
Up to 200 bar	Up to 200 bar
Maximum measurement range from 0.05mm to 20mm	Maximum measurement range from 0.5mm to 12mm
Coaxial or triaxial design	Coaxial design
Various casing fitting applicable (flange, screw-in, clamps, etc.)	Various casing fitting applicable (flange, screw-in, clamps, etc.)
Captive design to prevent DOD	Captive design to prevent DOD
Teflon cable extension (<200°C) up to 30m long	Mineral cable extension (<1000°C and >200°C) up to 6m and Teflon cable
Calibrated vs. blade tip geometry	extension (<200°C) up to 28m
	Calibrated vs. blade tip geometry
GEN PC PC PC FU	Radial and axial displacements measurement sensorsUp to 500°CUp to 180 barMaximum measurement range from 0.05mm to 20mmTriaxial designVarious casing fitting applicable (flange, screw-in, clamps, etc.)Captive design to prevent DODMineral cable extension (<500°C and >200°C) up to 2m + Teflon cable extension(<200°C) up to 10mCalibrated vs. representative target surface



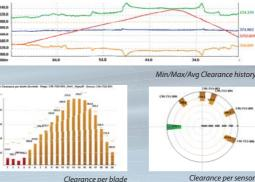
# Software/Real-time analysis

FOGALE Sensors releases software suites dedicated to the BTC+BTT measurements. The CAPABLADE software suite enables a number of specific real-time monitoring and analysis functions of the measurements.

#### **Clearance monitoring**

Clearance monitoring generates at every rotation data of all measured Blade vibrations monitoring enables the characterization of blade tip clearances variation due to thermal and centrifugal effect, with synchronous and non-synchronous vibrational response of all specific warning and alarms to prevent blade tip rubbing. Exclusive measured blades. long-term processing allows to trend clearance variation during the Modal analysis allows trending of the frequencies and lifetime of the GT to amplitudes of the Eigen modes to detect blade failures.

optimize operational performances. Clearance monitoring is also possible at low speed when rotating on turning gear to ensure safe clearance margin prior GT warm restart (warm restart rubbing prevention).



### **Other features and analysis**

- Continuous local data storage
- Data streaming in OPC
- Alarm triggered data acquisition
- Synchronous resonance analysis
- Measurement post-processing and trending
- Static axial and radial clearance measurements




CAPABLADE Fusion rack with MC925& MC935 capacitive modules

# **FOGALE** Sensors

#### **Blade vibrations monitoring**

Vibrations history facilitates blade mechanical integrity assessment (fatigue) for predictive maintenance and parts remaining lifetime estimation.



BTT

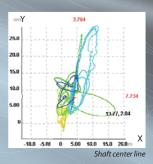
be

Deflection history per blade



**Shaft Center Line** Combined BTC measurements can

extrapolated into shaft center line to monitor the center of rotation of the measured stages.



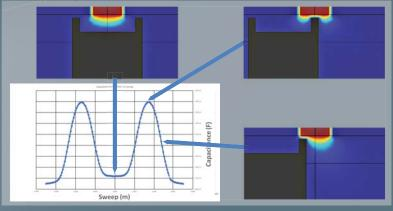


# Expert support & service

FOGALE Sensors offers a number of services to support customers in successful application of the BTC+BTT measurement technology.

#### Sensor dimensioning optimization and custom design

FOGALE Sensors capacitive experts provide an efficient support in optimizing the sensor design to meet the customers measurement specifications (range, accuracy, conditions, blade geometry) taking in account the whole measurement chain (sensor, cable, MC925, blade passing waveform fitting models, casing implementation). Measurements on complex blade tip geometry can be optimized by mean of FEM calculation of the capacitance between the sensor and the target.



FEM capacitance calculation of blade passing in front of a sensor

#### On-site support and service

FOGALE Sensors can perform on-site support with field engineers qualified to industrial safety regulation (CCNSG Safety Passport). The proposed support consists either in training and commissioning on delivered equipment, test campaign support, short period rental of measurement equipment, data analysis, and general advises on application of BTC+BTT measurement for Blade Health Monitoring.

#### System maintenance and upgrade

FOGALE Sensors provides after sales service to maintain availability of the measurement systems upon base of yearly maintenance contract, or on specific request (subject to tendering). Maintenance service can either be performed at FOGALE Sensors premises by return of the equipment or at customer's site by field service engineers.

#### **Sensor Calibration**

FOGALE Sensors performs sensor calibration with a dedicated Automated Calibration Bench simulating the passage of the blade in front of the sensor at different

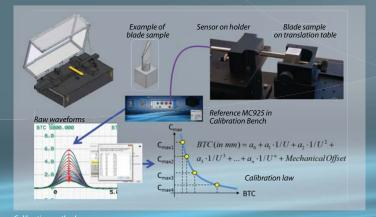
steps over the sensor measurement range, using target samples representative of the blade tip geometry to be measured.



FOGALE Sensors Automated Calibration Bench

The calibration method is cost-effective as:

- Bench is stand alone and does not require the use of the full Fusion system
- Bench is easy to handle with modular fitting of sensors and blade samples, and manual accurate zeroing
- Blade samples can be manufactured in rapid prototyping
- Software outputs calibration parameters and certificate report immediately after the calibration procedure
- Calibration parameters can be exported to CAPABLADE Software with no additional processing



# www.fogale.com/turbomachinery/



FOGALE Sensors Nîmes - France Tel: +33 (0)466 620 555 turbomachinery@fogale.com China: United Target Technology Beijing Tel: +86 10 58895131/2/3 mike@unitedtarget.com India: AGV Systems Pvt. Ltd. Dist Thane Tel: +91 8454 945853 subodh.khanolkar@agv-systems.in Italy: Instrumentation Devices Srl Como Tel: +39 031 525 391 mbusato@instrumentation.it

#### Japan: CSTechnology Ltd. Osaka Tel: +81 (0)6-6536-2528 nagato@cstechnology.jp